



Modular building




CABÜ is a modular building system engineered to combine an appealing modern architectural design with a super-fast build.

CABÜ is for permanent buildings and has a high structural performance. Its interior spaces shows off its timber structure which is kept visible.

CABÜ provide good eco credentials and appealing interior space.













ABÜ can b											
tail space	and a	a rang	ge of								
ildings ha	ve be	en									
esigned for	r this	purpo	ose.								
ABÜ also h											
nge of build	dings	for									
ner comme	ercial (JSES									
cluding offic	ces, le	eisure									
d commur	nity.										









CABÜ have a range of residential houses that are energy efficient. Our unique highly insulated system has a low environmental impact.

Intelligently engineered, these houses are spacious and desirable.






A taste of the future

CABÜ





CABÜ









CABU Ltd

The Quarry Grantham Road Waddington Lincoln LN5 9NT T: 01522 720022 F: 01522 723681 E: mail@cabucabins.co.uk W: www.cabucabins.co.uk

Registered office: 41 Pear Tree Street London EC1V 3AG

Whilst every effort has been made to ensure that all graphical representations and descriptions of products are accurate, Cowley Timber + Partners Ltd are not responsible for any variations from these representations or descriptions. Product samples and project specific design advice should be sought.



All woods used in the manufacture of our cladding are from sustainable forests